



DOWNLOAD THE APP





Whether you are taking the bus to and from downtown, making a visit to Taughannock falls, or utilizing the newly restored late-night service on weekdays and Saturday, The TCAT APP will get you there (and back).

YOU MUST LOGIN TO THE APP FOR FREE FARE

STEP 1

DOWNLOAD THE TFARE MOBILE APP



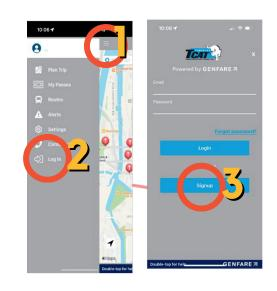


APPLE STORE GOOGLE PLAY STORE

STEP 2

SIGNUP FOR YOUR **TFARE ACCOUNT**

- 1) OPEN THE MENU
- 2) SELECT LOG IN
- 3) SELECT SIGNUP



STEP 3

LINK IC ACCOUNT AND CREATE WALLET

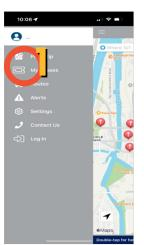
- 1) NAME YOUR **WALLET AND CREATE** A PASSWORD.
- 2) CLICK ON ITHACA **COLLEGE PASS**
- 3) OR YOU CAN USE **PAY AS YOU GO TO PURCHASE BUS FARE** FOR FAMILY AND FRIENDS WHO DON'T **HAVE IC PASS**

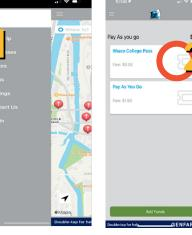


YOUR IC EMAIL IS YOUR KEY TO THE SYSTEM. YOU WILL NEED THIS TO SET **UP YOUR IC PASS**

STEP 4

RIDE THE BUS!









1) MY PASS

2) IC PASS 3) CONFIRM **ACTIVATION CODE ON**

4) SCAN QR **TERMINAL**



BE CAREFUL! YOUR QR **CODE WILL ONLY LAST FOR 30 SECONDS**



QUESTIONS? EMAIL IDOFFICE@ITHACA.EDU